



# KT-LED43T8-96GC-840-D

T8 LED LAMP

## **DESCRIPTION**

43W T8 LED | 4000K | >80 CRI | High Efficiency | 8 Foot



LAMP TYPE: Linear	COLOR TEMPERATURE: 4000K
BULB TYPE: T8 LED	COLOR RENDERING INDEX (CRI): >80
BASE TYPE: Fa8 (Single-Pin)	WARRANTY: 5 Years
WATTAGE: 43W	

### PRODUCT FEATURES

- Replacement for Conventional T8/T12 8 Foot Single-Pin Fluorescent Lamp
- Double Ended Line Voltage Wiring: Connect power to each end for simplified installation
- 50,000+ Hour Lifetime
- Approximately 50% More Energy Efficient then Standard F96T12 Lamps
- Environmentally Friendly: No Mercury Used
- Instant Startup
- Includes 2 C-clips to be installed with the lamps into the fixture ballast cover to prevent any potential un-desired lamp twisting or sagging
- Frosted Lens Elimates Pixelation
- UL Classified

- Operating Temperature: -20°C/-4°F to 55°C/131°F
- Integral Driver (Isolated), Eliminates the Need for External Driver or Ballast
- 120+ Lumens per Watt
- Improved Lamp Durability with Shatterproof Coated Glass, designed to pass drop tests of 6' on hard surface
- NSF Listed: NSF/ANSI Standard 2 -Food Equipment, Splash Zone (Not for Direct Food Zone without additional fixture considerations)

# **OPERATING SPECIFICATIONS**

### **ELECTRICAL CHARACTERISTICS**

Input Voltage	Power Consumption	Power Factor	Input Current
120-277Vac	43W	>0.9	0.36 @ 120V 0.16 @ 277V

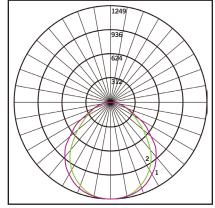
### PHOTOMETRIC CHARACTERISTICS

Color Temperature	4000K
Luminous Flux	5500 lm
Color Rendering Index (CRI)	>80
Efficacy	128 lm/W
Beam Angle	325°

#### **RATED LIFE**

L70 (Hours)	50,000
-------------	--------

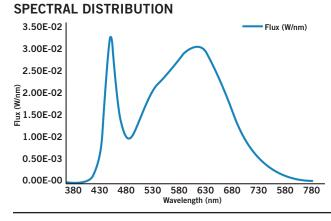
## POLAR CANDELA DISTRIBUTION



Located at Horizontal Angle = 0, Vertical Angle 0

1.Violet Vertical Plane through Horizontal Angles (90-270)

2. Green Vertical Plane through Horizontal Angles (0-180)



Keystone Technologies • 1390 Welsh Road, North Wales, PA 19454 • Phone (800) 464-2680 • Fax (888) 966-0556 • www.keystonetech.com





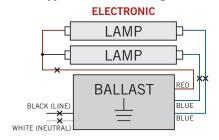
# KT-LED43T8-96GC-840-D

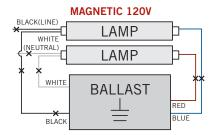
T8 LED LAMP

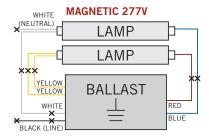
## **WIRING DIAGRAMS**

1. Identify ballast configuration as shown below and cut all wires connected to the ballast accordingly.

### **Typical Ballast Configurations:**

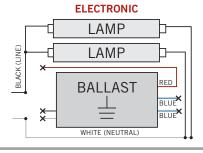


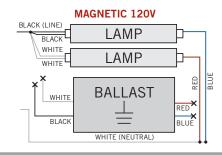


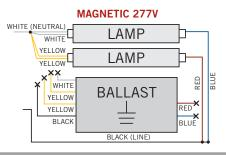


- 2. Confirm that the lampholders in the fixture are single-pin Fa8 lampholders. These DirectDrive LED tubes require single-pin Fa8 lampholders.
- 3. Rewire the fixture using existing lampholders as shown below according to the original ballast wiring configuration.

### **Typical Ballast Configurations:**








# PHYSICAL CHARACTERISTICS

## LAMP DIMENSIONS



A (Illuminated Length)	91.5"	
B (Body Length)	93.31"	
C (Cross Section: Width x Height)	1.08" x 1.31"	

**NOMINAL LENGTH:** 96" **BASE TYPE:** Fa8 (Single-Pin)

## ORDERING INFORMATION

ORDER CODE	PACKAGING STYLE	PACK QTY.	ITEM STATUS
KT-LED43T8-96GC-840-D-CP	Distributor Pack (Individual Cartons)	20	Quick Ship

# CATALOG NUMBER BREAKDOWN

