

LAFAYETTE™ Washout Wall Hung

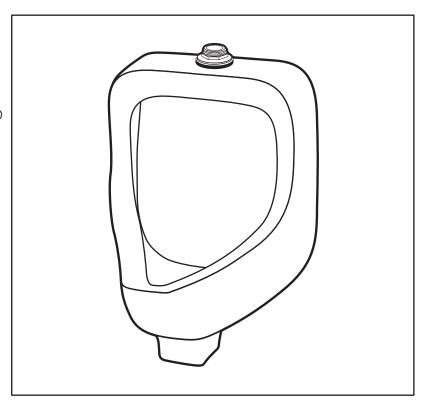


Features:

- Low Consumption 1.0 gpf (3.8 Lpf)
- Minimum Wall Space
- Integral Strainer
- One-Piece Hanger
- For Exposed Flushometer (top spud)
 1" x 3/4" Inlet
 11/2" x 11/2" Outlet
- ADA Compliant

Dimensions:

Height18 1/2"
Width13 1/2"
Depth13 1/4"
Inlet 3/4"
Outlet11/2"
Shipping Weight31 lbs

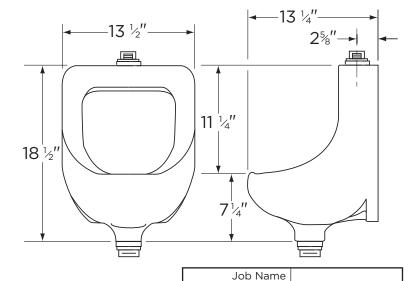


RECOMMENDED STATIC WATER PRESSURE FOR PLUMBING FIXTURES IS 20 - 80 PSI STATIC PER ANSI STANDARDS A112.19.2M APPENDIX B.

THIS FIXTURE QUALIFIES
ACCORDING TO ASME TEST
PROCEDURES AS A LOW
CONSUMPTION WATER CLOSET
WITH AN AVERAGE CONSUMPTION
OF 1.6 gpf (6 Lpf) OR LESS.







Date

Date

Model Specified

Quantity

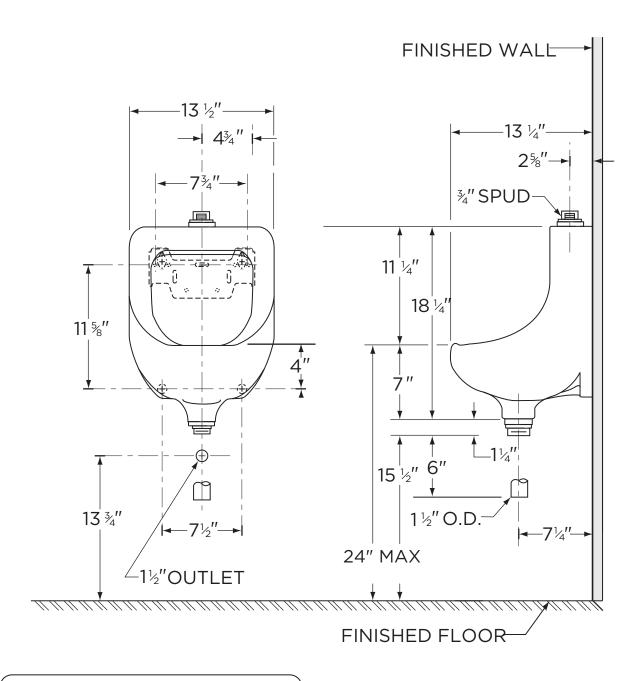
Customer

Contractor

Architect/engineer

www.gerberonline.com





NOTES:

All dimensions are in inches. Use flush valve MFR'S recommended rough-in.

Recommended static water pressure for plumbing fixtures is 20-80 psi static per ANSI standards A112.19.2 Appendix B.

Illustrations may not be drawn to scale.

PLUMBERS NOTE:

Provide suitable reinforcement for all wall supports.

IMPORTANT:

Dimensions of fixtures are nominal and may vary within the range of tolerances established by ASME Standard A 112.19.2.

THIS FIXTURE QUALIFIES ACCORDING TO ASME TEST PROCEDURES AS A LOW CONSUMPTION URINAL WITH AN AVERAGE CONSUMPTION OF 1.0 gpf (3.8 Lpf) OR LESS.

URINAL 09/09 VITREOUS CHINA