

SPECIFICATIONS

20

PSI

40

60

Flow Rate

U 1.5 ■ 1.2 □ 1 □ 1

AMALFI™TWO HANDLE CENTERSET LAVATORY FAUCET

Model

D301130

Description

- Ceramic disc valves
- * 7 7/8" high spout, 3 3/4" spout length, laminar flow
- With 50/50 touch down drain assembly
- 3 hole mount
- 1.2gpm (4.5L/min) maximum flow rate @60 psi
- · Meets CEC Requirement

Standards



NSF/ANSI 372

• NSF/ANSI 372



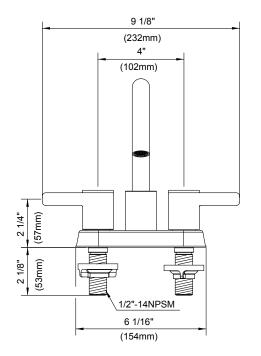
• ASME A112.18.1M/A112.18.1

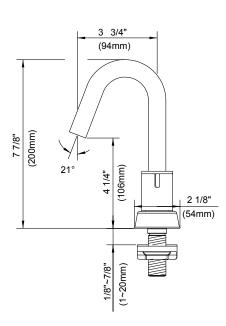


- ADA Accessibility Guidelines for Buildings and Facilities -309.4 Operation for Operable Parts
- •WaterSense Pending

Warranty

Danze products are covered by a manufacturer's limited "lifetime" warranty for manufacturing defects.

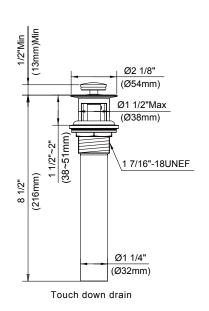






Finishes Available

- Chrome
- Other: Refer to Price List for additional finish



Submittal Information:	
Job Name:	Location:
Contractor	Contact #: