

SPECIFICATIONS

PARMA™ SINGLE HANDLE WALL MOUNT LAVATORY FAUCET

Model

D216158T

Description

- Ceramic disc valve
- 10" spout length
- · Metal touch down drain assembly
- 2 hole wall mount
- 1.2gpm (4.5L/min) maximum flow rate @60 psi
- Meets CEC Requirement

Standards



NSF/ANSI 372

• NSF/ANSI 372



• ASME A112.18.1M/A112.18.1



- ADA Accessibility Guidelines for Buildings and Facilities -309.4 Operation for Operable Parts
- •WaterSense Pending

Flow Rate 1.5 1.2 0 1.0 20 40 60 PSI

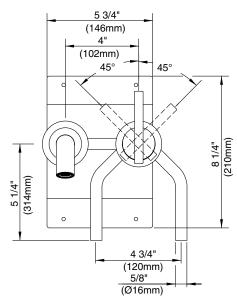


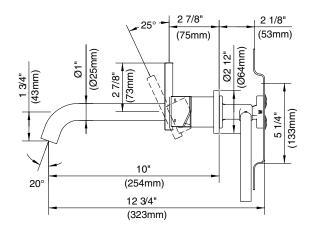
Finishes Available

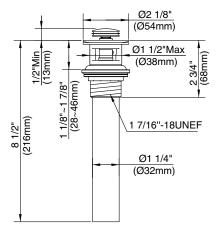
- Chrome
- Other: Refer to Price List for additional finish

Warranty

Danze products are covered by a manufacturer s limited "lifetime" warranty for manufacturing defects.







Suhm	ittal	Inform	nation:

Contractor: _

Job Name: _____

Location: _____