2603TRIO - REMODELINE SECTIONALS

60 x 30 x 72 inches

MODEL #2603TRIO
SUPERCORE TUB-SHOWER #2603TRIOSC



FEATURES

- 3-piece tub-shower
- Smooth wall
- Molded toiletry shelves
- Left or right hand drain
- AcrylX[™] applied acrylic surface
- Lifetime limited warranty

OPTIONS

- Grab bar reinforcement
- Factory installed assisted care grab bars
- Brass shower drain
- Shower Door Series LO516

AQUATIC ADVANTAGE

- National distribution
- 6 manufacturing facilities
- Private fleet
- Centralized customer service
- Field support

COLOR OPTIONS

Stock	Upgraded	Premium
White	Almond Linen/Biscuit Bone	Black Mexican Sand Sand Bar Sterling Silver

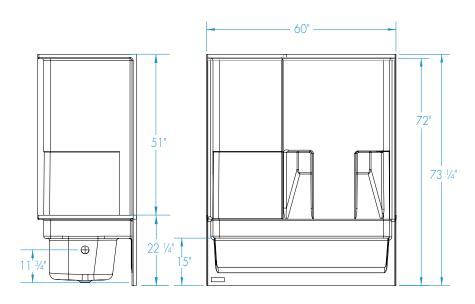




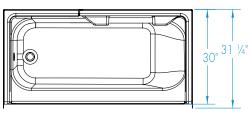


2603TRIO

 $60 \times 30 \times 72$ inches







FEATURES lbs

Dimensional Tolerance ± %". Dimensions needed for site preparation should be measured from the unit. Aquatic assumes no responsibility for preparatory work.

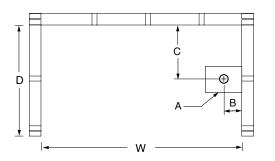
Model #	Material	Wall Finish	Pieces	Drain	Net Wt. Ibs	Pkg. Wt.
2603TRIO	AcrylX™	Smooth	3	LH or RH	138	143

DIMENSIONS

Specifications	inches		
Width: Overall / Net	60		
Depth: Overall / Net	31 1/4 / 30		
Height: Overall / Net	73 1/4 / 72		
Enclosure Opening	55 ¾		
Skirt Height	15		
Drain Rough-In (from Back Wall)	15		
Drain Rough-In (from Side Wall)	2		
Drain: Diameter / Clearance	2 / 1		

FRAMING DIMENSIONS inches

Туре	D Depth	W Width	H Height	А	В	С
Alcove	31 1/4	60	_	Box Out	2	15



SUMP DATA

Top of Drain to Bottom of Overflow	Capacity to Overflow gal	WIDTH @ centerline		DEPTH @ centerline	
		Тор	Bottom	Тор	Bottom
> 7 ⁄8	42	54 ½	46	22	20 ¾