
48 x 36 x 79 (1220 x 915 x 2005) • Fax on Demand #1256



FEATURES

- Above floor rough
- Shower stall
- Smooth wall finish
- Integral toiletry shelves
- Slip resistant, textured bottom
- Left or right single seat
- East zone only
- Center drain
- Gelcoat surface
- 5-year limited warranty

OPTIONS

- Brass shower drain
- Grab bar reinforcement
- Factory installed assisted care grab bars
- Shower Door Series LO517

AQUATIC ADVANTAGE

- 5 manufacturing facilities
- Private fleet
- Centralized customer service
- Field support
- 24-hour fax-on-demand

COLOR OPTIONS

Stock	Premium
Almond	Black
Biscuit	Mexican Sand
Bone	Sand Bar
Linen	Sterling Silver
White	-







Fax on Demand #1256

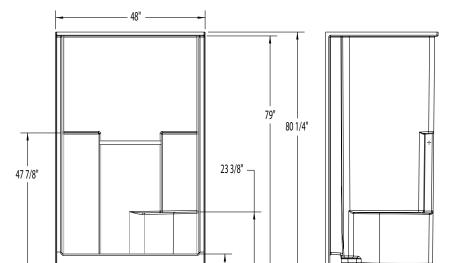
1483STSM

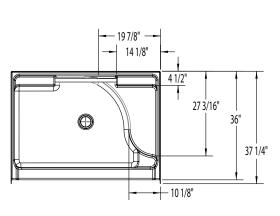
48 x 36 x 79 (1220 x 915 x 2005) inches (mm)

AFR: Allows for above the floor installation of waste, overflow and drainage.









FEATURES Ibs (kg)

Dimensional Tolerance ± %". Dimensions needed for site preparation should be measured from the unit. Aquatic assumes no responsibility for preparatory work.

Model #	Material	Wall Finish	Pieces	Drain	Seat	Net Wt.	Pkg. Wt.
AFR Shower #1483STSM	Gelcoat	Smooth	1	Center	1 seat (LH or RH)	116 (52)	121 (54)

DIMENSIONS

Specifications	inches (mm)
Width: Overall / Net	48 (1220)
Depth: Overall / Net	37 1/4 (945) / 36 (915)
Height: Overall / Net	80 ¼ (2040) / 79 (2005)
Enclosure Opening	44 (1120)
Skirt Height	9 (230)
Drain Rough-In (from Back Wall)	15 % (405)
Drain Rough-In (from Side Wall)	24 (610)
Drain: Diameter / Clearance	3 1/4 (85) / 3 7/8 (100)

FRAMING DIMENSIONS inches (mm)

Туре	D Depth	W Width	H Height	Α	В	С
Alcove	37 1/4 (945)	48 1/8 (1230)	-	Box Out	24 (610)	15 % (405)

