$36 \times 36 \times 75 (915 \times 915 \times 1905) \bullet Fax on Demand #1012$ 



### **FEATURES**

- Shower stall
- Smooth wall finish
- Molded toiletry shelves
- Above-floor rough
- Slip-resistant textured bottom
- Center drain
- Gelcoat surface
- 5-year limited warranty

## **OPTIONS**

- Grab bar reinforcement
- Factory installed assisted care grab bars
- Brass shower drain
- Shower door series LOO1

# AQUATIC ADVANTAGE

- National distribution
- 5 manufacturing facilities
- Private fleet
- Centralized customer service
- Field support
- 24-hour fax-on-demand

#### COLOR OPTIONS

Stock	Premium
Almond Biscuit	Black Mexican Sand Sand Bar
Linen White	Sterling Silver







Fax on Demand #1012

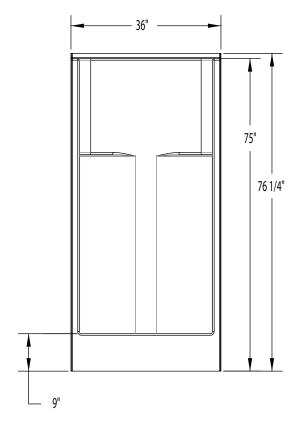
# 1363CM

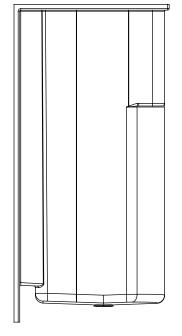
36 x 36 x 75 (915 x 915 x 1905) inches (mm)

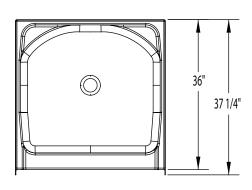


AFR: Allows for above the floor installation of waste, overflow and drainage.









FEATURES Ibs (kg)

Dimensional Tolerance ± %". Dimensions needed for site preparation should be measured from the unit. Aquatic assumes no responsibility for preparatory work.

Model #	Material	Wall Finish	Pieces	Drain	Seat	Net Wt.	Pkg. Wt.
AFR Shower #1363CM	Gelcoat	Smooth	1	Center	-	94 (43)	99 (45)

#### **DIMENSIONS**

Specifications	inches (mm)
Width: Overall / Net	36 (915)
Depth: Overall / Net	37 1/4 (945) / 36 (915)
Height: Overall / Net	76 1/4 (1935) / 75 (1905)
Enclosure Opening	32 (815)
Skirt Height	9 (230)
Drain Rough-In (from Back Wall)	15 3/4 (400)
Drain Rough-In (from Side Wall)	18 (455)
Drain: Diameter / Clearance	3 1/4 (85) / 3 3/4 (95)

#### FRAMING DIMENSIONS inches (mm)

Туре	<b>D</b> Depth	<b>W</b> Width	<b>H</b> Height	Α	В	С
Alcove	37 <b>1/4</b> (945)	36 <b>1/8</b> (920)	-	Box Out	18 (455)	15 3/4 (400)

